Using the American Community Survey to Measure Net International Migration

Victoria Velkoff
Population Division
U.S. Census Bureau

Workshop on the American Community Survey
Havana, Cuba
November 16, 2010

USCENSUSBUREAU

Overview of Presentation

- Net international migration component of the population estimates
- Using American Community Survey (ACS) data to estimate net international migration
 - Residence One Year Ago Method
- Demographic characteristics and geographic distribution

Net International Migration Component of the Population Estimates

Population Estimates

- The U.S. Census Bureau produces annual estimates of the population using the demographic components of change (births, deaths, and migration)
- One component of the population estimates is net international migration
 (NIM), defined as the net movement across U.S. (50 states and the District of Columbia) borders.

Net International Migration (NIM)

- The Net International Migration component of the population estimates consists of three subcomponents:
 - Net migration of the foreign-born population (NFB)
 - 2. Net movement between Puerto Rico and the U.S. (50 states and D.C.) (NPR)
 - 3. Emigration of native population (NEMIG)

NIM = NFB + NPR - NEMIG

Requirements for NIM Estimates To Be Used in Population Estimates

- Net International Migration and subcomponents
 - Net foreign-born migration
 - Net movement between U.S. and P.R.
 - Native emigration
- County-level
- Detailed characteristics
 - Age: single years
 - Sex
 - Race: 31 race groups
 - Hispanic Origin: 2 groups

Using ACS Data to Estimate Net International Migration

American Community Survey (ACS)


- Annual nationwide survey
- NIM estimates use ACS data
- Full implementation: 2005
- Housing unit sample size (in thousands):

ACS data year	2000	2001	2002	2003	2004	2005	2006	2007	2008	2009
Initial addresses selected	891	858	742	829	838	2,923	2,885	2,886	2,895	2,897
Final interviews	588	602	513	572	569	1,925	1,968	1,938	1,932	1,918

ACS Question: Citizenship

"Is this person a CITIZEN of the United States?"

- Yes, U.S. citizen by naturalization
- No, not a citizen of the United States



ACS Question: Residence One Year Ago

"Did this person live in this house or apartment 1 year ago?"

No, outside the United States – Print name of foreign country, or Puerto Rico, Guam, etc. below

4	apa O	this person live artment 1 year a Person is under questions for Pe Yes, this house - No, outside the foreign country, below; then SKI	ago? 1 year old → rson 2 on pa → SKIP to United State or Puerto R	SKIP to the age 10. es – Print name of			
	b. Wh	No, different ho ere did this per me of city, tow	son live 1 y	earago?			
	c. Did this person live inside the limits of the city or town? Yes No, outside the city/town limits Name of county						
	Name	of state	i	ZIP Code			

Residence One Year Ago (ROYA) Method

Net international migration (NIM) =

FB: Immig

Immigration of the foreign born population from abroad

FB: Emig

Emigration of the foreign-born population

PR: Immig

Migration from Puerto Rico to the U.S. (50 states and D.C.)

PR: Emig

Migration from the U.S. (50 states and D.C.) to Puerto Rico

N: Emig

Native emigration

Net Foreign Born Migration (NFB)

Data source: ACS

Data source:
Rates applied
to ACS FB
population

Net Puerto Rico Migration (NPR)

Data source: ACS

Je.

Data source: PRCS

Data source:
Research using
census data from
other countries

ROYA: Foreign-Born Immigration

- Information derived from question on ACS which asks where the person lived one year ago
- Immigrants: Foreign born who were abroad (outside the United States and U.S. outlying areas) one year ago, plus an estimate of entrants less than one year old
- Annual foreign-born immigration inputs for 2000 to 2009 are between 1,431,000 and 1,090,000*

ROYA: Foreign-Born Emigration

- Residual method used to generate rates by period of entry (within the last 10 years / more than 10 years ago)
- Rate applied to eligible population (eligible to emigrate)
- Eligible population: Foreign born living in the United States one year ago (ACS)
- Annual foreign-born emigration inputs for 2000 to 2009 are between 209,000 and 244,000*

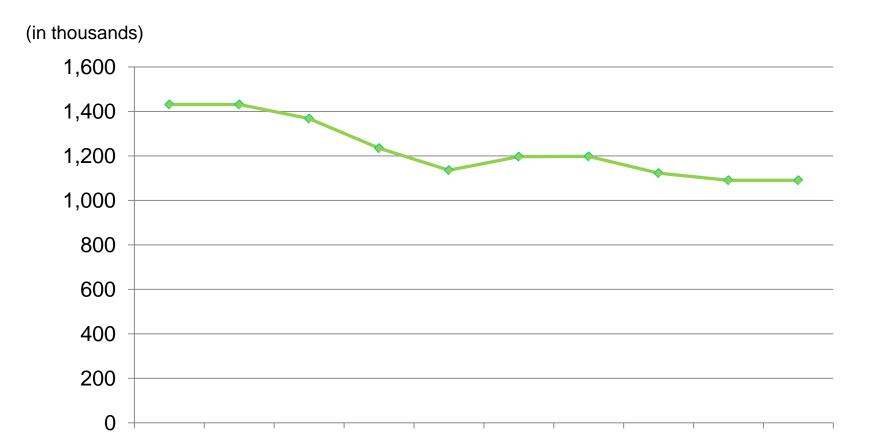
ROYA: Puerto Rico Immigration

- Information derived from question on ACS which asks where the person lived one year ago
- Immigrants (moved from Puerto Rico to one of the 50 states or D.C.): People in ACS who reported a residence one year ago of Puerto Rico, plus an estimate of entrants less than one year old
- Annual Puerto Rico immigration inputs for 2005 to 2009 are between 47,000 and 65,000*

ROYA: Puerto Rico Emigration

- Information derived from question on Puerto Rico Community Survey (PRCS) which asks where the person lived one year ago
 - The PRCS was first fielded in 2005
- Emigrants (moved from United States to Puerto Rico): People in PRCS who reported a residence one year ago of the United States, plus an estimate of entrants less than one year old
- Annual Puerto Rico emigration inputs for 2005 to 2009 are between 28,000 and 35,000*

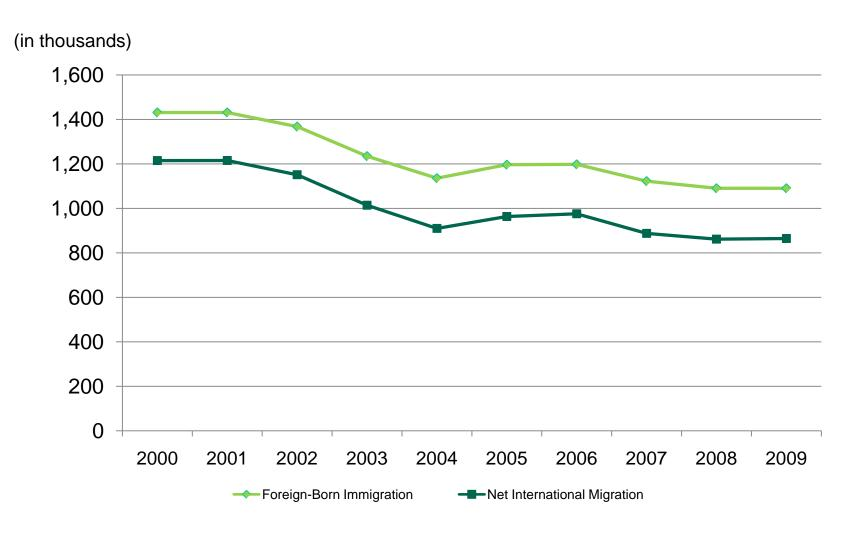
Foreign-Born Immigration: 2000 to 2009



---Foreign-Born Immigration

Source: Vintage 2009 Population Estimates

Net International Migration: 2000 to 2009



Source: Vintage 2009 Population Estimates

Demographic Characteristics and Geographic Distribution

- Estimates are produced at the county level by age, sex, race, and Hispanic origin
- Census 2000 and ACS 2005-2007 are used to determine the demographic characteristics and geographic distribution of estimates of NIM

Demographic Characteristics and Geographic Distribution

- Proxy universes are defined whose characteristics are believed to be representative of the different components
 - Example: Foreign-born immigrants are assigned characteristics of the foreign-born population whose year of entry was 5 or fewer years before the Census or survey year

Questions?